

## **Youth Volleyball Rules - Continuous Rotation**

In our 10u and 12u divisions, ALL players participate in ALL sets.

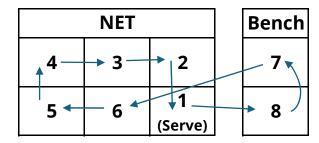
Teams use continuous rotation to ensure that all players receive close to equal playing time.

## START:

NET				
4	3	2		
5	6	1		
		(Serve)		

Bench	
7	
8	

Other team serves. Upon your next serve, # 1 moves to the bench behind # 8. The rest of the players rotate clockwise, and # 7 enters in the center back.



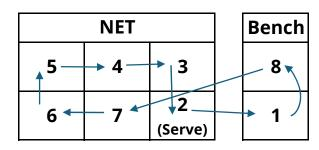
## Second rotation will look like:

NET			
5	4	3	
6	7	2 (Serve)	

Bench	
8	
1	


Other team rotates and serves.

Upon your next serve, # 2 moves to the bench behind # 1. The rest of the players rotate clockwise, and # 8 enters in the center back.



## Third rotation will look like:

NET				
6	5	4		
7	8	3		



Other team rotates and serves.

Upon your next serve, # 3 moves to the bench behind # 2. The rest of the players rotate clockwise, and # 1 enters in the center back.

